



Drop-In 90 Degree Hybrid Coupler From 100 MHz to 500 MHz Rated To 150 Watts

The FMCP1029 operates from 100 MHz to 500 MHz and can handle 150 watts of power with 16 dB isolation. The package is 3.3 inch by 1.5 inch with gold plated silver leads and can be attached to a heat sink and PCB by screws. Gold plated leads are resistant to oxidation for ease of soldering and ensuring superior electrical performance of 1.3:1 VSWR and an insertion loss of 0.5 dB.

The FMCP1029 is part of Fairview Microwave's family of 90 degree hybrid couplers in drop-in packages. These couplers feature small drop-in packages that can handle power up to 1,000 Watts. They are available in both narrow and broad bandwidths. These quadrature hybrids are excellent for any situation to either equally split an input signal into two paths with a 90 degree phase shift between them or to combine signals while maintaining high isolation between them.

Electrical Specifications

Description	Min	Тур	Max	Units
Frequency Range	100		500	MHz
Impedance		50		Ohms
Phase Difference		90		Degrees
Insertion Loss			0.5	dB
Isolation	16			dB
VSWR			1.3:1	
Amplitude Balance		±0.75		dB
Phase Balance		±6		Degrees
Input Power (CW)			150	Watts



Features:

- High Power
- 16 dB isolation
- 100 MHz to 500 MHz Frequency Range
- Gold Plated Silver Leads
- 3.3 inch by 1.5 inch package
- Clear Chem Film Per MIL-DTL-5541

Applications:

- Test and measurement
- Military Communications
- Commercial Communications
- Wireless Communications
- SATCOM
- Military Electronic Systems

Mechanical Specifications

Size

Length Width Height Weight

Body Plating Specification

Configuration

RF Connector Type

Contact Material and Plating

3.3 in [83.82 mm] 0.23 in [5.84 mm] 1.5 in [38.1 mm] 0.21 lbs [95.25 g] MIL-DTL-5541

Pin

Silver, Gold

12/17/2015

Environmental Specifications

Temperature

Operating Range -55 to +85 deg C

Compliance Certifications (visit www.FairviewMicrowave.com for current document)

RoHS Compliant

REACH Compliant

Plotted and Other Data

Notes:

Fairview Microwave 1130 Junction Dr. #100 Allen, TX 75013

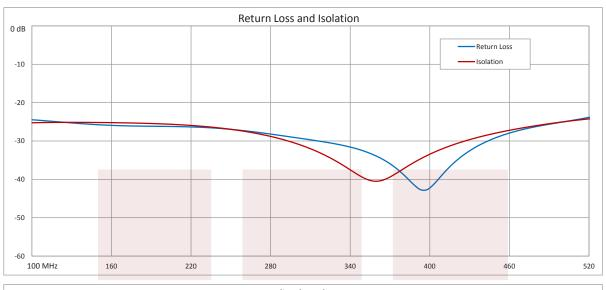
Tel: 1-800-715-4396 / (972) 649-6678

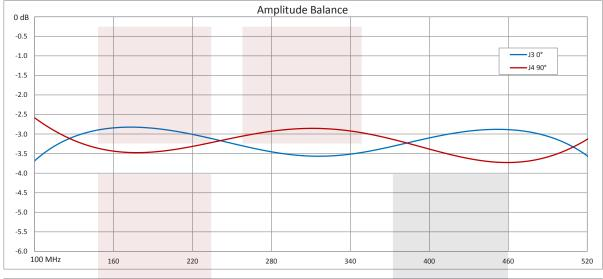
Fax: (972) 649-6689 www.fairviewmicrowave.com sales@fairviewmicrowave.com

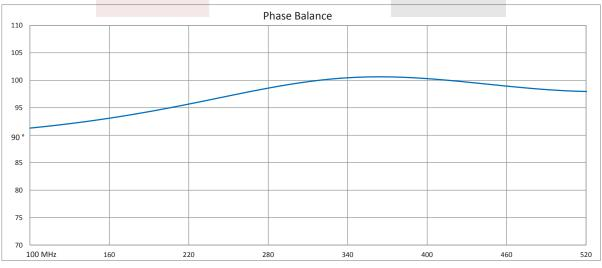




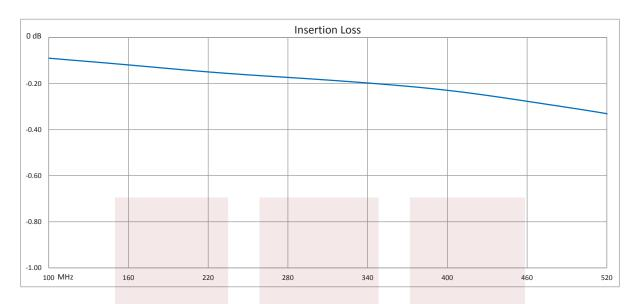
Typical Performance Data











Drop-In 90 Degree Hybrid Coupler From 100 MHz to 500 MHz Rated To 150 Watts from Fairview Microwave is in-stock and available to ship same-day. All of our RF/microwave products are available off-the-shelf from our ISO 9001:2008 certified facilities in Allen, Texas. Fairview Microwave is RF on-demand.

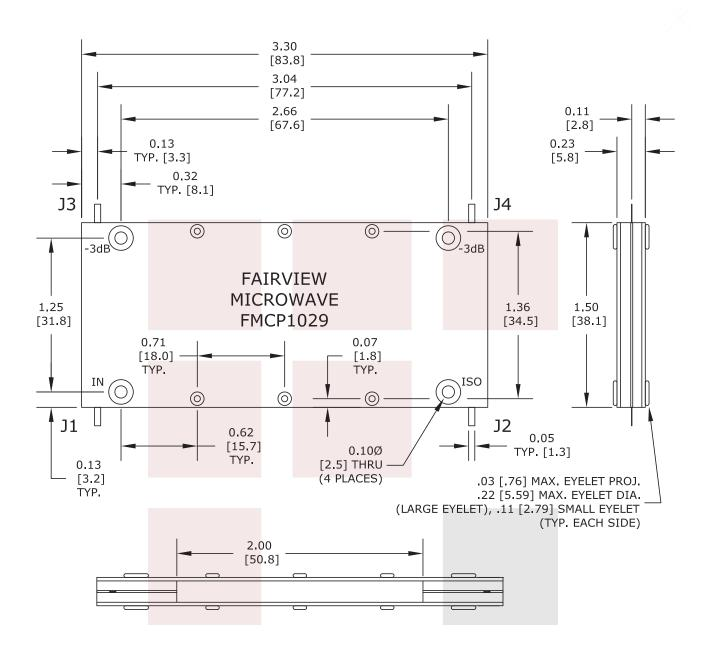
For additional information on this product, please click the following link: Drop-In 90 Degree Hybrid Coupler From 100 MHz to 500 MHz Rated To 150 Watts FMCP1029

URL: http://www.fairviewmicrowave.com/pin-90-degree-hybrid-coupler-100-500-mhz-150-watts-fmcp1029-p.aspx

The information contained in this document is accurate to the best of our knowledge and representative of the part described herein. It may be necessary to make modifications to the part and/or the documentation of the part, in order to implement improvements. Fairview Microwave reserves the right to make such changes as required. Unless otherwise stated, all specifications are nominal. Fairview Microwave does not make any representation or warranty regarding the suitability of the part described herein for any particular purpose, and Fairview Microwave does not assume any liability arising out of the use of any part or documentation.







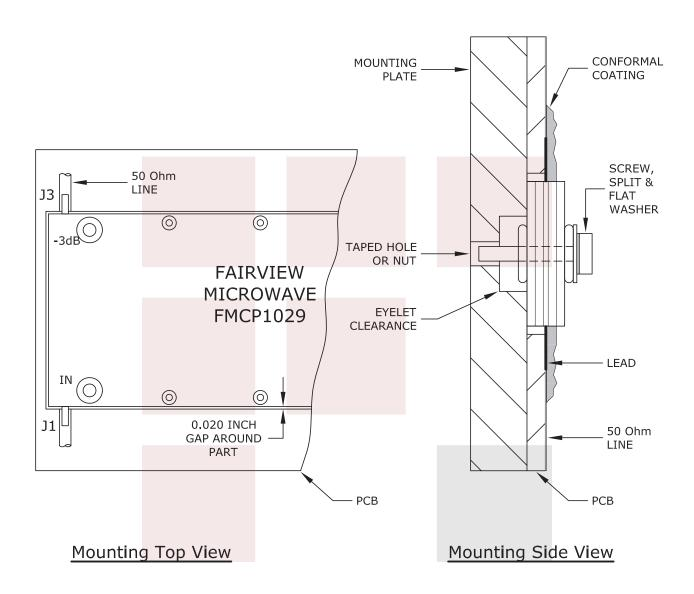
PORT CONFIGURATION						
INPUT	J1	J2 J3 J-		J4		
J1		ISOLATION	-3dB<0 DEG	-3dB<90 DEG		
J2	ISOLATION		-3dB<90 DEG	-3dB<0 DEG		
J3	-3dB<0 DEG	-3dB<90 DEG		ISOLATION		
J4	-3dB<90 DEG	-3dB<0 DEG	ISOLATION			

FAIRVIEW MICROWAVE INC. ALLEN, TX 75013 WWW.FAIRVIEWMICROWAVE.COM	NOTES: 1. UNLESS OTHERWISE SPECIFIED ALL DIMENSIONS ARE NOMINAL. 2. ALL SPECIFICATIONS ARE SUBJECT TO CHANGE WITHOUT NOTICE AT ANY TIME. 3. DIMENSIONS ARE IN INCHES [mm].					
Drop-In 90 Degree Hybrid Coupler From 100 MHz to 500 MHz Rated To 150 Watts	DWG NO FMCP1029			CAGE CODE 3FKR5		
	CAD FILE 121415	SHEET	SCALE	≣ N/A	SIZE A	2233

^{*} THESE DIMENSIONS AND TOLERANCES SUPERSEDE NOTE #1 ON TITLE BLOCK.







NOTE:

- 1. CONFORMAL COATING IS RECOMMENDED AT THE LEAD / 50 Ohm LINE INTERFACE FOR HIGH POWER APPLICATIONS TO PREVENT VOLTAGE ARCING.
- 2. TO INSURE PROPER GROUNDING THE BOTTOM PLATE OF COUPLER MUST LAY FLAT ON MOUNTING SURFACE. PLEASE ALLOW CLEARANCE FOR ALL EYELET PROJECTIONS IN BASE PLATE.
- 3. SOLDER LEADS TO 50 Ohm LINES USING LEAD FREE OR Sn63 ALLOY.
- 4. TORQUE STAINLESS STEEL SCREW, SPLIT AND FLAT WASHER TO 2.5 in-lbs.

FAIRVIEW MICROWAVE INC. ALLEN, TX 75013 WWW.FAIRVIEWMICROWAVE.COM	NOTES: 1. UNLESS OTHERWISE SPECIFIED ALL DIMENSIONS ARE NOMINAL. 2. ALL SPECIFICATIONS ARE SUBJECT TO CHANGE WITHOUT NOTICE AT ANY TIME. 3. DIMENSIONS ARE IN INCHES [mm].					
Drop-In 90 Degree Hybrid Coupler From 100 MHz to 500 MHz Rated To 150 Watts	DWG NO FMCP1029			CAGE CODE 3FKR5		
	CAD FILE 121415	SHEET	SCALE	E N/A	SIZE A	2233